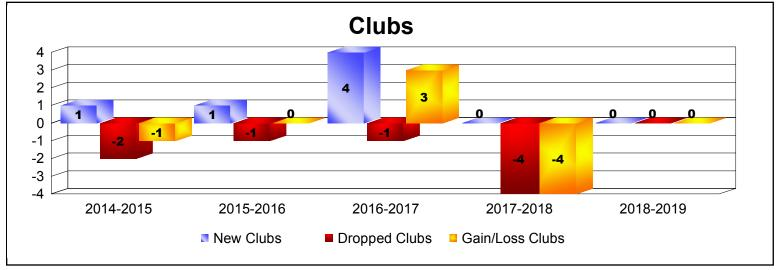
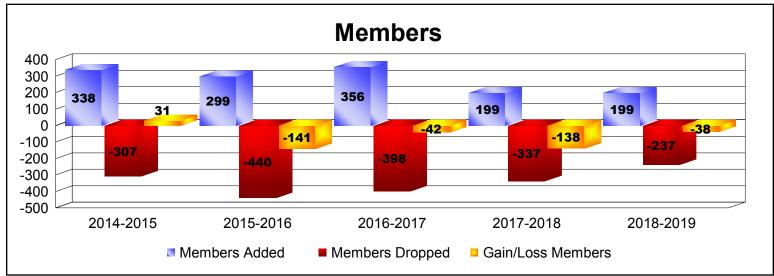
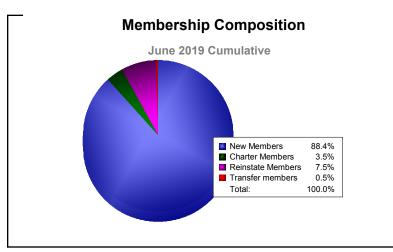
District 49 A

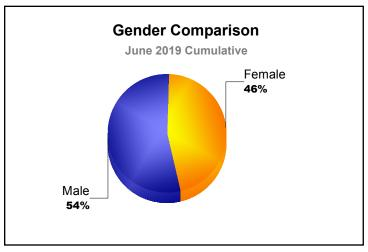
As of June 2019 Cumulative

Year	New Clubs	Dropped Clubs	Gain/ Loss Clubs	New Members	Charter Members	Reinstate Members	Transfer Members	Total Member Added	Total Members Dropped	Gain/ Loss Members
2014-2015	1	-2	-1	281	21	32	4	338	-307	31
2015-2016	1	-1	0	225	31	41	2	299	-440	-141
2016-2017	4	-1	3	207	93	35	21	356	-398	-42
2017-2018	0	-4	-4	176	2	13	8	199	-337	-138
2018-2019	0	0	0	176	7	15	1	199	-237	-38
Average	1	-2	0	213	31	27	7	278	-344	-66









MBR0065 Page 1 of 1 10/3/2019 3:07:25PM